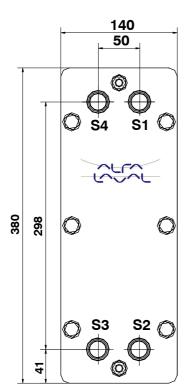
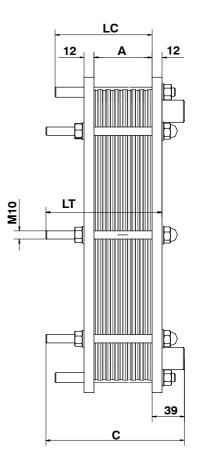


Plate heat exchanger type T2-BFG

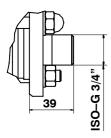




SYMBOLS USED IN THE TABLES AND FORMULAS BELOW						
N = No. of plates		X = Thickness of plate material				
STANDARD LENGTHS (SEE FIG. ABOVE)						
Tight. bolts	Max. no. of plates	Main dimensions				
ЦТ	X = 0.5	LC	С			
150 260	25 51	117 222	165 275			

CONNECTION TYPE

1. Threaded connection ISO-G 3/4"



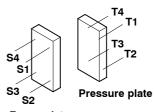
FRAME WEIGHTS (IN KG)

Frame: 10 + 0.002LC + 0.004LT + WP • N Channel plates: WP • N (For WP see Data sheet)

PLATE PACKAGE LENGTHS

A = N(2.4 + X)

CONNECTION LOCATIONS



Frame plate

CONN.TYPE

Date	No.	Edition	Dept.
0411	32200-11041	1	PPD-F